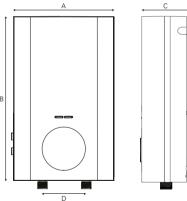
### Classic, Premium or Deluxe?

Find your VITOWELL easy water heater depending on the features that matter to you and your family.

Feature	Classic	Premium	Deluxe	
ELCB Type		Mechanical		
Waterproof Casing		IP25		
Temperature Memory Mode	X	X	<b>✓</b>	
Constant Temperature	Х			
Temperature Regulation	Stepless, manual	Stepless, manual with LED assistance	Digital with electronic soft touch display	
Scalding Protection		Anti-scald at 55 °C		
Material		ABS		
Shower Accessories	Sliding bar, fi	Sliding bar, five-sprays shower head, soap tray		

Check the dimensions of VITOWELL comfort water heaters to assure that the device fits well into your home.



#### Dimension A (mm) 210 343 B (mm) C (mm) 87 100



#### **About Viessmann**

Founded in 1917 in Allendorf, Germany, Viessmann is a fourth-generation family business that is passionate about creating living spaces for generations to come. Now one of the world's leading providers of sustainable climate (heating, cooling, water and air quality) and renewable energy solutions. Viessmann's German heritage and industry leadership have helped build a modern and highly integrated ecosystem of solutions that emphasize safety, ease of use, high-quality design and durability. An innovation leader offering solutions for both consumer and commercial applications.

> We create living spaces for generations to come.



Viessmann Singapore Pte. Ltd 25 International Business Park. German Centre #04-01/02 609916 Singapore Phone: +65 69708411 E-mail: service@viessmann.sg

https://www.facebook.com/ViessmannSG/

https://www.instagram.com/viessmann\_sg/

www.viessmann.sg



Find out more

# VIESMANN

# **VITOWELL** easy

Instant water heaters



#### Features & Benefits



#### High durability and safety standards

As part of Viessmann, we have an obligation to deliver high-quality products. All of our water heaters are made of the finest ABS or steel. Our products are developed to the highest quality and comply with EU standards for health, safety, and environmental protection.



#### A superior level of safety\*

The innovative Viessmann mechanical ELCB safety switch guarantees complete safety against electrical hazards by means of a mechanical circuit breaker that reacts to any possible electrical leakage. The scalding protection assures that Viessmann instant heaters turn off at 55°C for maximum protection of your family.





#### Constant Temperature Technology\*\*

Controlled temperature system to provide constant temperature no matter the changes of inlet water temperature or water flows.



#### Anti-scalding

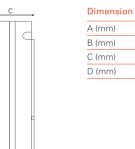
Protection with auto shut-off at 55°C.



#### Memory Mode Function\*\*\*

Memory setting of up to 2 temperatures allowing users to pre-set, making it convenient for temperature control.

- \* applicable for only instant premium water heater with rainshower
- \*\* applicable for premium and deluxe models
- \*\*\* applicable for only deluxe model



Visual LED assistance for shower comfort

VITOWELL easy Premium water heaters are equipped with

an electronically controlled temperature system for constant

temperature. The LED ring with changing colour tones also aids in

#### Simple and safe shower pleasure

The VITOWELL easy Classic is the perfect choice for a reliable and durable water heater. With no compromise in durability or anti scald protection, you will enjoy the right water temperature, using the heater's stepless and precise temperature regulation.

#### Heater highlights



Power

Voltage

Water Connection

Weight with pump

Weight without pump

Min. Inlet Water pressure

Max. Inlet Water pressure

Min. Water Flow rate

- + Stepless, manual temperature regulation
- + Waterproof casing in line
- + Automatically switch off at
- + Solid, high quality ABS structure
- + Shower kit included

3,3 kW

G1/2"

1,7 kg

2,4 kg

0,1 bar

2 litres/min

6 bar

220 - 240 V

- with IP25 standard
- 55°C



# Heater highlights

precise temperature setting.



- + Stepless, manual temperature regulation with LED ring
- + Waterproof casing in line with IP25 standard
- + Constant temperature control
- + Automatically switch off at
- + Solid, high quality ABS structure
- + Shower kit included

Power	3,3 kW
Voltage	220 - 240 V
Water Connection	G1/2"
Weight without pump	1,7 kg
Weight with pump	2,4 kg
Min. Inlet Water pressure	0,1 bar
Max. Inlet Water pressure	6 bar
Min. Water Flow rate	2 litres/min

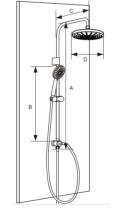
## **VITOWELL** easy + Rain shower



#### Heater highlights

- + DC water pump to boost an even higher water comfort with quiet operation
- + Peace of mind with mechanical ELCB safety switch
- + High-end duo shower system with high performance rain shower
- + Unbeatable comfort with classic multi-spray shower head combined with rain shower experience

### **Rainshower Dimensions**



#### Dimension

A (mm)	880-1120
B (mm)	642
C (mm)	435
D (mm)	ø204

#### Precision at an advanced level

**VITOWELL**easy

VITOWELL easy Deluxe provides constantly hot water, and their memory mode enables users to preset their most favorite water temperatures for an individual feel-good climate. The electronic softtouch display ensures maximum accuracy and perfect visibility for your temperature settings.

#### Heater highlights



- + Electronic digital temperature control with touch screen
- + Digital temperature regulation with electronic soft touch
- + Waterproof casing in line with IP25 standard
- + Constant temperature control
- + Temperature preset memory mode
- + Automatically switch off at
- + Solid, high quality ABS structure
- + Shower kit included

Power	3,3 kW
Voltage	220 - 240 V
Water Connection	G1/2"
Weight without pump	1,7 kg
Weight with pump	2,4 kg
Min. Inlet Water pressure	0,1 bar
Max. Inlet Water pressure	6 bar
Min. Water Flow rate	2 litres/min